# Grotime®

# NORWAY COT (with drop-side) 30119





Two adults are required to assemble this cot



Follow all manufacturer's assembly instructions carefully to ensure the safety features of the cot are not compromised

#### Grotime

110-114 Old Bathurst Rd, Emu Plains, NSW 2750

P.O. Box 487, Emu Plains, NSW 2750

#### **Customer Care**

Email: customercare@grotime.com.au

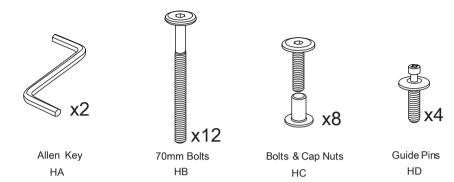
AUSTRALIA 1300 799 912 www.grotime.com.au NEW ZEALAND +61 2 4728 8067 www.grotime.co.nz



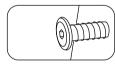
0

Carefully remove all packaging material and dispose of it according to grade. Be careful not to throw away any components by mistake. After use, dispose of the product in an environmentally friendly manner at your local recycling centre

### HARDWARE INVENTORY



### PRE-INSTALLED HARDWARE



Locking Bolts


# **⚠ WARNING ⚠**

BEFORE ASSEMBLING THE COT, ENSURE YOU HAVE A CLEAR AREA ON CARPET OR A THICK BLANKET OR RUG. NEVER ASSEMBLE ON A HARD SURFACE.


### **PARTS LIST**




2 x Cot Ends PA



1 x Fixed Side PC



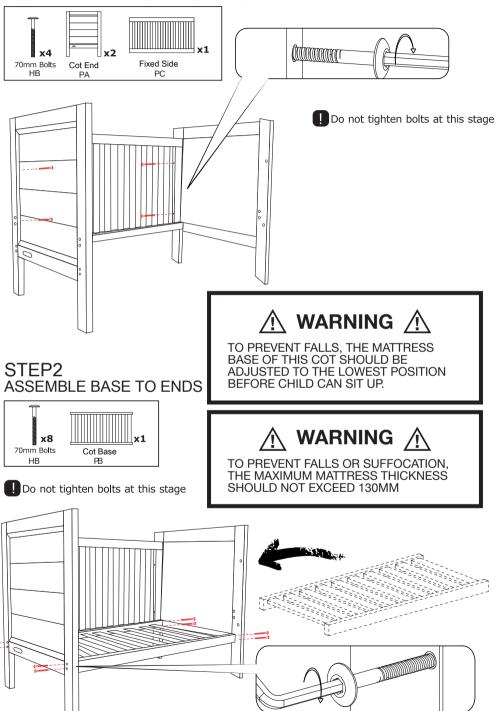
1 x Cot Base



1 x Drop Side

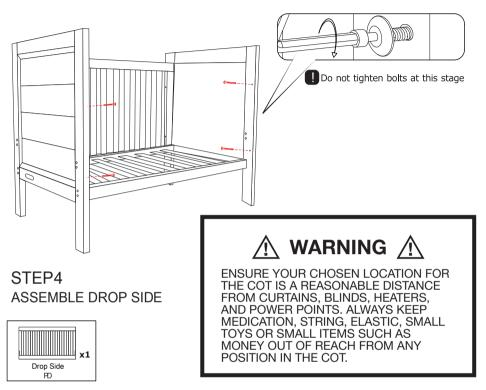
2

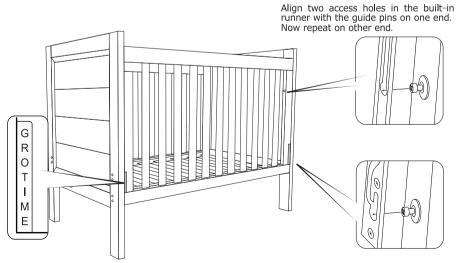
# STEP1 ASSEMBLE FIXED SIDE TO ENDS



# STEP3 SCREW FOUR GUIDE PINS INTO ENDS FIRMLY








Ensure correct side is facing out.

4

### DAY BED CONVERSION

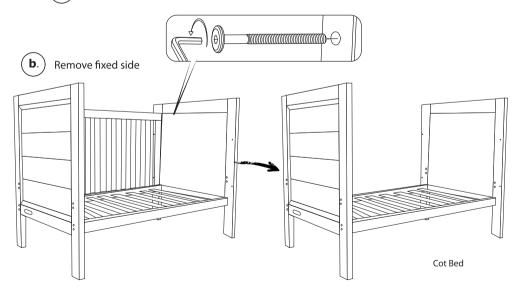
Remove dropside by reversing to step 4.

Remove dropside guide pins (HD) from the ends to prevent injury.



## **COT BED CONVERSION**

**a**.) Remove dropside by reversing to step 4.





### MAINTENANCE AND CARE

Check your chest regularly. Retighten all bolts. For customer care contact Grotime Australia on 1300 799 912; or New Zealand on +61 2 4728 8067.

Do not use abrasive or corrosive agents, or hard brushes for cleaning.

Clean the surface with a lightly dampened, lint free cloth and then wipe with a dry cloth

#### RECOMMENDED MATTRESS SIZE

This cot has been manufactured for use with a mattress which measures 690mm wide by 1300mm long and 100mm in thickness. The width and length are specified because it is important that the gaps between the mattress and the sides and ends of the cot will not exceed 40mm when the mattress is pushed to one side or end, and 20mm when the mattress is centred in the cot. The thickness of the mattress has been specified to ensure that the depth of the cot is greater than 500mm with the mattress base in the lower position to minimise the risk of a child climbing or falling out of the cot.

#### **5 YEAR NURSERY FURNITURE WARRANTY**

- Our goods come with guarantees that cannot be excluded under the Australian Consumer Law.
  You are entitled to a replacement or refund for a major failure and for compensation for any other
  reasonably foreseeable loss or damage. You are also entitled to have the goods repaired or replaced if
  the goods fail to be of acceptable quality and the failure does not amount to a major failure.
- 2. In order for your claim to be processed in an efficient timely manner please follow the warranty claims process as outlined below:
  - Fill in the online customer service form found on the following link: https://grotime.com.au/customer-service-and-warranty-claims
  - If you are unable for any reason to process your warranty claim using the online customer care form please call our Grotime customer care team on AU - 1300 799 912 NZ - +61 2 4728 8076 or email customercare@grotime.com.au
  - In order for your claim to be processed you will need to provide to Grotime with an original proof
    of purchase. For example original retailer purchase receipt, bill of sale, invoice, lay-by docket,
    credit card receipt or similar proof of purchase.
  - Note: providing attached photographs with your claim will greatly enhance the speed in which your claim is processed.
- 3. This warranty does not obligate Grotime to bear transportation costs incurred in the repair or replacement of any defective parts and excludes any superficial scratches, dents, scrapes or blemishes to paint work or timber surfaces. This Warranty does not cover faults or defects caused by:
  - unsuitable, improper use or use not in accordance with the manufactures specifications
  - · incorrect installation or installation not in accordance with instructions provided
  - normal wear and tear
  - inadequate or complete lack of maintenance
  - chemical, electrochemical or electrical influences or harsh detergents or abrasive cleaners used on product finishes
  - discolouration caused to timber finish by ultra violet (UV) rays or overexposure to direct sunlight
- 4. To the fullest extent permitted by law, Grotime excludes all liability for damage or injury to any person, damage to any property, and any indirect consequential or other loss or damage.